## **X3DM Data sheet**

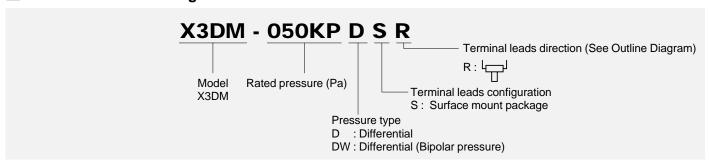
#### Features

- · 3V excitation, Battery operation available
- · Very small surface mountable package, Easy to mount on PCB
- · Volt level output
- On-chip amplification and temperature compensations
- · Pre-calibration of offset voltage and span

## Applications

- · Industrial instrumentation
- · Pressure switch, Pneumatic device
- · Medical device

## ■Part number for ordering



Pressure type Differential pressure						
	X3DM					
Model	9716 XFDM 050					
Package configuration	Surface mount package					

Measurable pressure range (kPa)	Part number for ordering				
<b>−</b> 100~100	X3DM-100KPDWSR				
0~50	X3DM-050KPDSR				
0~100	X3DM-100KPDSR				
0~200	X3DM-200KPDSR				
0 ~1000	X3DM-001MPDSR				

## ■Specifications

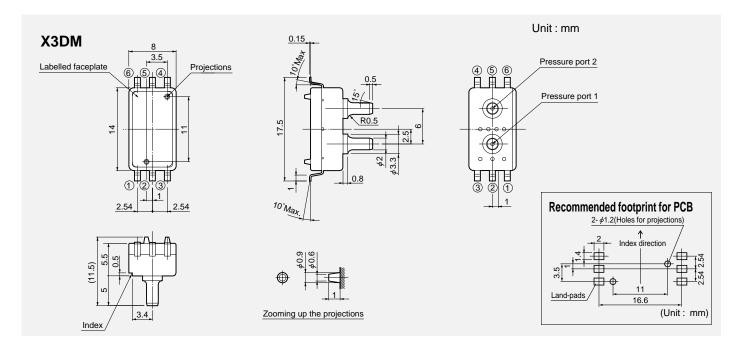
Model/Rated pressure	100KPDW	050KPD	100KPD	200KPD	001MPD	Unit
Recommended operating co	nditions					
Pressure type	Differential pressure					
Rated pressure	±100	50	100	200	1000	kPa
	±1.020	0.510	1.020	2.040	10.20	kg/cm <sup>2</sup>
Measurable pressure range	<del>-100~100</del>	0~50	0~100	0~200	0~1000	kPa
Pressure media	Non-corrosive gas only					_
Excitation voltage	3.0±0.15					VDC
Absolute maximum rating						
Maximum load pressure	Twice of rated pressure 1.5times of rated pressure					
Maximum excitation voltage	6					VDC
Operating temperature	<b>10∼80</b>					°C
Storage temperature	<b>−20 ~100</b>					°C
Operating humidity	30∼80 (No dew condensation)					%RH
Electric performances/chara	acteristics(Excitation	voltage Vcc=3.0V con	stant, Ambient tempera	ature Ta=25°C)		
Current consumption	less than 6					mA
Output impedance	less than 10					Ω
Source current	less than 0.1					mA
Sink current	less than 1					mA
Mechanical response time	2 (For the reference)					msec
Full scale span voltage	1.5					V
Offset voltage ※1, 2	0.5±0.075					V
Full scale span voltage %1, 2	2.0±0.075					V
Accuracy ※2	$\pm 5.0$					%FS/0~50℃

Note; \*\*1) Output refers to pressure at pressure port 2.

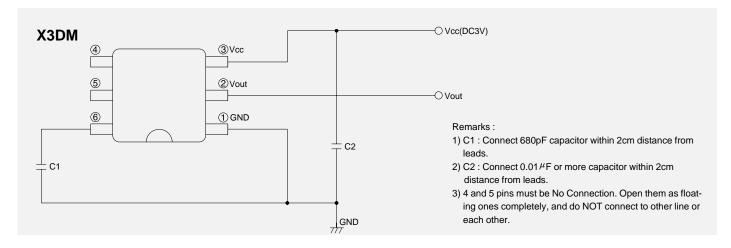
※2) Excluding input voltage error.



### Outline dimensions



#### ■ Connection diagram



#### Transfer Function

Vout=Vs $\times$ (P $\times \alpha + \beta$ ) $\pm$ (Pressure Error $\times$ Temperature Error Multiplier $\times \alpha \times$  Vs)

%Vs=3.0volts Notes; The output voltage (Vout) is no perfect ratiometric with the power supply voltage.

%P=Input Pressure(kPa)

Model	pressure range	α	β	Pressure Error(kPa)
050KPG(D)	0∼50kPa	0.01	0.1667	2.5
100KPG(D)	0~100kPa	0.005	0.1667	5.0
100KPGV	0~−100kPa	-0.005	0.1667	5.0
100KPGW(DW)	-0~+100kPa	0.0025	0.4667	10.0
200KPG(D)	0~200kPa	0.0025	0.1667	10.0
001MPGW(D)	0∼ +1MPa	0.0025	0.1667	50.0
115KPA	15~115kPa.abs	0.005	0.09167	5.0

※Temperature Error Multiplier=1

Note; Please read instruction "Notes" before using the sensor.

Fujikura reserves the right to change specifications without notice.

# Fujikura Ltd.

If you have any questions regarding technical issues or specifications, please contact us. Sensor Engineering Department 5-1 Kiba 1-chome, Koto-ku, Tokyo 135-8512, Japan

Phone +81-(0)3-5606-1072 Fax. +81-(0)3-5606-1538 E-mail: sensor@fujikura.co.jp